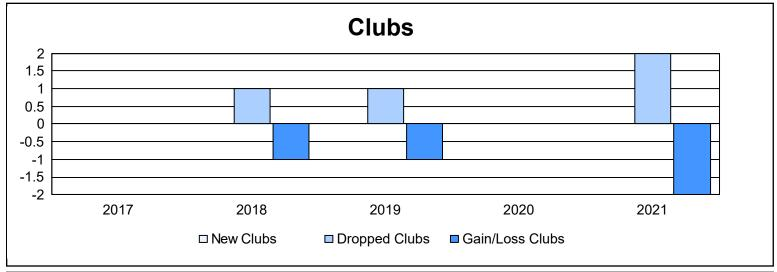
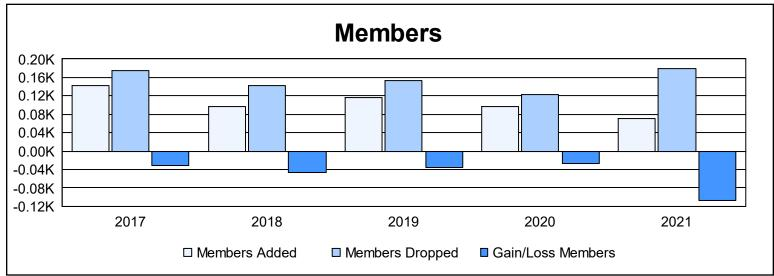
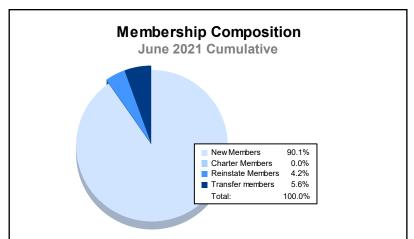
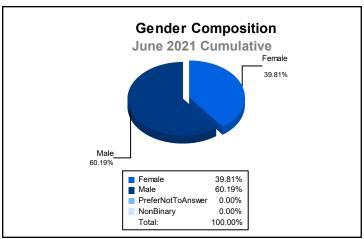
District 20 O As of June 2021 Cumulative

Year	New Clubs	Dropped Clubs	Gain/ Loss Clubs	New Members	Charter Members	Reinstate Members	Transfer Members	Total Member Added	Total Members Dropped	Gain/ Loss Members
2016-2017	0	0	0	117	0	19	7	143	175	-32
2017-2018	0	1	-1	91	0	4	1	96	143	-47
2018-2019	0	1	-1	101	4	9	3	117	153	-36
2019-2020	0	0	0	78	4	11	3	96	123	-27
2020-2021	0	2	-2	64	0	3	4	71	179	-108
Average	0	1	-1	90	2	9	4	105	155	-50









MBR0065 Page 2 of 2 10/7/2021 5:20:53AM